For Light Commercial and Residential Applications

Job Name	Contractor
Job Location	Approval
Engineer	Contractor's P.O. No.
Approval	Representative

LEAD FREE*

Series LF05

Mini Water Hammer Arrestors

Sizes: 3/8" - 3/4"

The LF05 Water Hammer Arrestors are designed to eliminate water hammer. The LF05 features Lead Free* construction to comply with Lead Free* requirements.

Dishwashers, clothes washers, fast closing positive shutoff valves incorporated in the plumbing system all contribute to creating water hammer which is not only annoying but damaging to pipes and appliances. Series LF05 water hammer arrestors provide economical and effective single fixture protection from the destructive and annoying problem of water pressure shock. Utilizing piston style construction, factory charged and sealed, the Series LF05 provides automatic, repetitive control of water hammer when properly installed.

Features

- May be installed in concealed locations without access panels.
 They are factory air charged and are not rechargeable
- May be installed in new or existing plumbing systems vertically, horizontally or at any angle

Pressure – Temperature

Operating Pressure

Designed especially for use in light commercial or residential applications on lines up to 150psi (10.3 bar) working pressure.

Temperature Range

33°F to 180°F (0.6°C - 82°C)

Air Preload

60psi (4.1 bar)

Models

LF05 For NPT threaded applications.

LF05-C For installations on 1/2" CTS for new or

retrofit applications.

LF05H For in-line use with washing machines, tee.

LF05H-M1 For in-line use with washing machines, branch tee.

LF05-S For copper sweat applications. **LF05A-CH** For NPT threaded applications.

LF-05-C-T For either 1/4" icemaker or 3/8" lav supply tube

installation.

LF05-CXT For installation directly on supply stop either

between stub out and stop or between stop and

supply tube.

LF05-PEX-T For either ³/₈" or ¹/₂" in-line PEX installation.

See reverse side for complete list of models.







Model LF05

Model LF05-S

Model LF05H-M1







Model LF05-C-T

Model LF05-CXT

Model LF05-PEX-T

NOTICE

The information contained herein is not intended to replace the full product installation and safety information available or the experience of a trained product installer. You are required to thoroughly read all installation instructions and product safety information before beginning the installation of this product.

NOTICE

Inquire with governing authorities for local installation requirements

*The wetted surface of this product contacted by consumable water contains less than 0.25% of lead by weight.



Standards

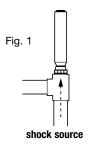


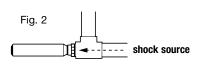
Meets requirements of ASSE Standard 1010 and listed by IAPMO.

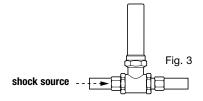
Installations

Watts Series LF05 water hammer arrestors should always be installed as close to the source of shock as possible - one unit on each hot and cold water line.

Although they function in any orientation, Figure 1, 2 and 3 show the proper installation where the shock would be absorbed most effectively.







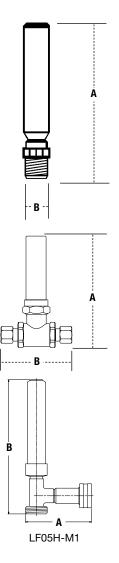
Dimensions - Weight

Straight Models

MODEL	SIZE	CONNECTION TYPE	DIMENSIONS				WEIGHT	
			A		В			
	in.		in.	mm	in.	mm	lbs.	kgs
LF05	3/8	NPT	5 ⁵ ⁄16	136	11//8	29	0.34	0.15
LF05	1/2	NPT	5 ⁵ ⁄ ₁₆	134	11//8	28	0.38	0.17
LF05A-CH	3/4	NPT	5%	137	11//8	29	0.43	0.20
LF05-C	5/8	OD Comp.	41/4	107	11//8	29	0.33	0.15
LF05-S	1/2	Sweat	5¾	146	7/8	23	0.32	0.15
LF05-S	3/4	Sweat	47//8	124	1	25	0.33	0.15

Tee Models

MODEL	SIZE	CONNECTION TYPE	DIMENSIONS				WEIGHT	
			Α		В			
	in.		in.	mm	in.	mm	lbs.	kgs
LF-05-C-T	3/8	OD Comp.	43/8	110	2%	61	0.41	0.18
LF05-CXT	3/8	OD Comp. x Reverse Comp. Nut	43/8	111	25/16	59	0.41	0.19
LF05-PEX-T	1/2	PEX	47/16	112	21/4	57	0.42	0.19
LF05H	3/4	Garden Hose Thread	67/16	163	1 ¹⁵ / ₁₆	49	0.47	0.21
LF05H-M1	3/4	Garden Hose Thread	6%16	166	213/16	71	0.66	0.30





USA: T: (978) 689-6066 • F: (978) 975-8350 • Watts.com
Canada: T: (905) 332-4090 • F: (905) 332-7068 • Watts.ca
Latin America: T: (52) 81-1001-8600 • Watts.com

ES-LF05 1329 © 2013 Watts